# **CliQ Report - April 2021**



### Participants offering services to their customers



























# **CliQ Report - April 2021**

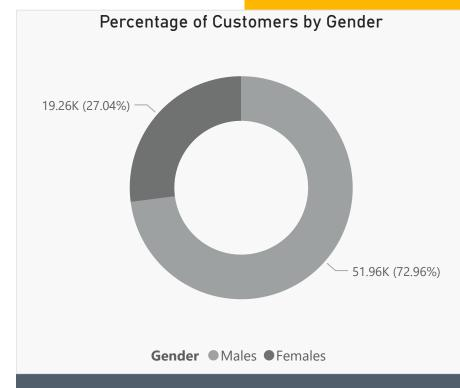


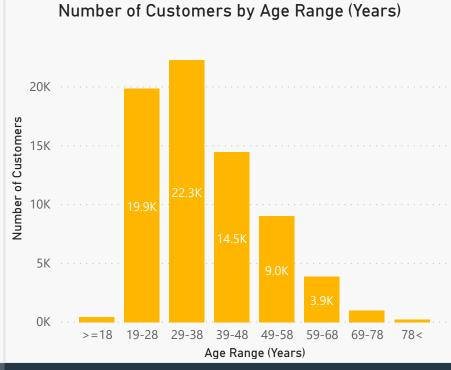
14.10K

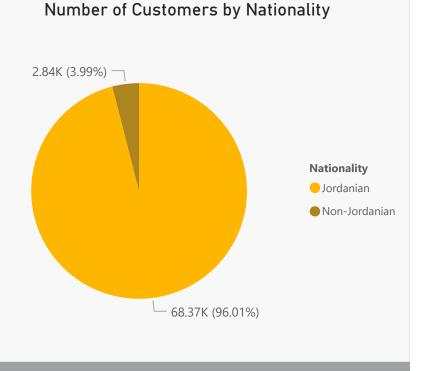
**New Customers** 

71.21K

**Total Number of Customers** 







17,665

Number of Transactions

3.9 M
Value of Transactions (JOD)

220

Average Value of Transactions (JOD)



# JoMoPay Report - April 2021



### Mobile Payment Service Providers (mPSPs)















#### Banks







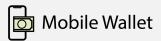
















### JoMoPay Report - April 2021

Jo Mo Pay

Jordan Mobile Payment

1.78M

**1** 14%

Increase from the Previous Month

180M

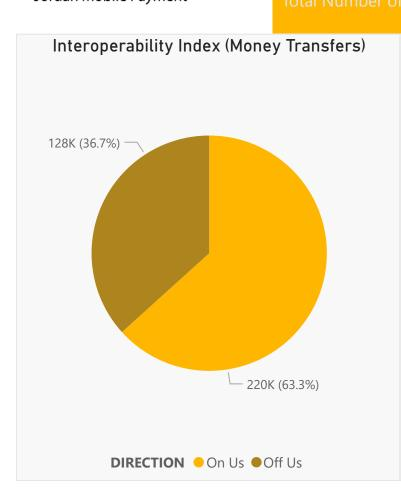
Total Value of Transaction (JOD)

**1**42%

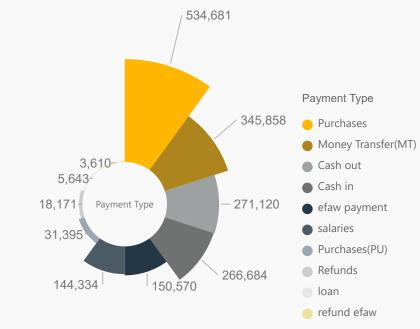
Increase from the Previous Month

101

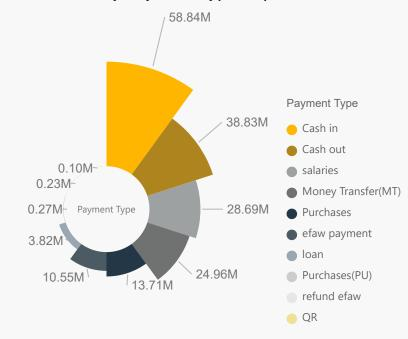
Average Value of Transaction (JOD)







#### Total Value by Payment Type (Top 10) (JOD)





## JoMoPay Report - April 2021

Jo Mo Pay Jordan Mobile Payment

1.44M

otal Number of Wallets

13%
Increase from the Previous Month

2,172

**Total Number of Agents** 

3,095

Total Number of Merchants

540

Total Number of Business Entitie

